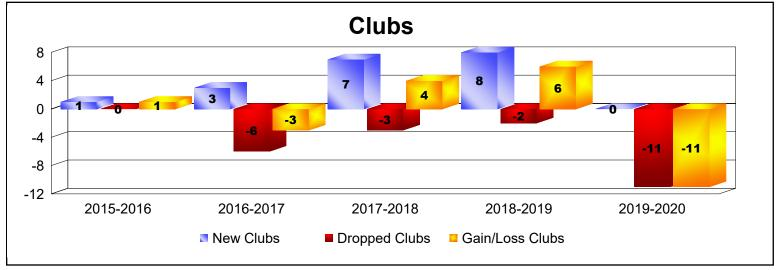
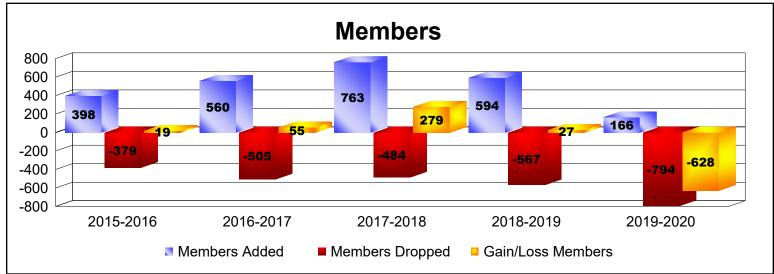
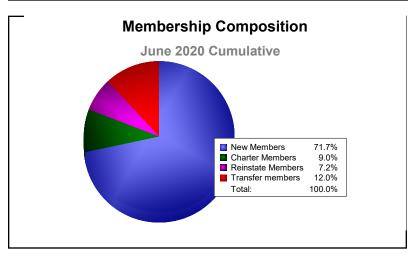
District 320 A

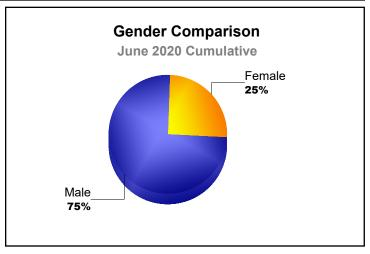
As of June 2020 Cumulative

Year	New Clubs	Dropped Clubs	Gain/ Loss Clubs	New Members	Charter Members	Reinstate Members	Transfer Members	Total Member Added	Total Members Dropped	Gain/ Loss Members
2015-2016	1	0	1	309	33	51	5	398	-379	19
2016-2017	3	-6	-3	429	89	40	2	560	-505	55
2017-2018	7	-3	4	530	190	39	4	763	-484	279
2018-2019	8	-2	6	305	197	91	1	594	-567	27
2019-2020	0	-11	-11	119	15	12	20	166	-794	-628
Average	4	-4	-1	338	105	47	6	496	-546	-50









MBR0065 Page 1 of 1 7/7/2020 3:46:30AM